# **ZANEEN**®

## **CRASH SURFACE**

## D132044-

base number

Finish Options

 $1. To \ build\ a\ product\ code\ in\ our\ configurator\ select\ the\ specify\ button\ on\ the\ base\ model\ \#\ product\ page$ 

2. To build a manual product code on this datasheet choose from the options listed below in blue font and add the suffix to the base model #

#### **GENERAL**

| Series: Crash              |  |
|----------------------------|--|
| Brand: Knikerboker         |  |
| Division: Design           |  |
| Mounting Type: Surface     |  |
| Mounting Location: Ceiling |  |
| Subcategory: Ambient       |  |

| Mounting Type. Surface  |
|---|
| Mounting Location: Ceiling  |
| Subcategory: Ambient  |
| PHYSICAL  |
| Shape: Abstract   |
| Length (mm): 1000   |
| Length (in): 39 3/8   |
| Width (mm): 400   |
| Width (in): 15 <sup>3</sup> / <sub>4</sub>                            |
| Height (mm): 240  |
| Height (in): 9 ½  |
| Extension (mm): 250   |
| Extension (in): 9 13/16   |
| Light Distribution: Indirect  |
| Fixture Finish: BFM / BRL / BRW / CLF / CLM / CLW / GLF / GLM / GLW / |
| MBK / SLF / SLM / SLW / WHI   |
| Fixture Material: Metal   |
|   |

#### **ELECTRICAL**

| Lamp Type: LED  |
|---|
| Input Wattage (W): 10.5   |
| Total Output Wattage (W): 10  |
| Dimming: Tri-Mode (Non-Dimming and Phase Dimming (120Vac only) and 0-10V Dimming) |
|   |

Driver Included: Yes

Driver Location: Integrated
Driver Type: Constant Current - Universal

Driver Class: Class 2

Input Voltage (V): 120 - 277 Constant Current (MA): 250

Upon Request: 0-10Vdc dimming / Phase dimming @120Vac / 277Vac

#### LED

| Number of LEDs: 1               |  |
|---------------------------------|--|
| Color Temperature (°K): 3000    |  |
| Max. Delivered Lumen (lm): 2200 |  |
| CRI: >85 CRI                    |  |
| Lamp Life (hrs): 50000          |  |

### OPTICAL

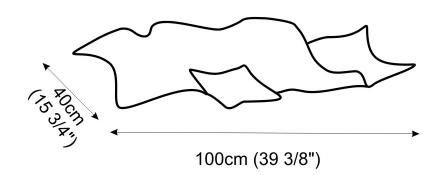
#### **RATINGS AND CERTIFICATIONS**

Certified By: Certified for North American Standards

IP rating: IP20









## **ZANEEN**®

## **CRASH SURFACE**

#### D133003-

base number

Options

1.To build a product code in our configurator select the specify button on the base model # product page

2. To build a manual product code on this datasheet choose from the options listed below in blue font and add the suffix to the base model #

#### **GENERAL**

Series: Crash
Brand: Knikerboker
Division: Design
Mounting Type: Surface
Mounting Location: Wall
Subcategory: Ambient

Subcategory: Ambient

PHYSICAL

Shape: Rectangle

Length (mm): 1000

Length (in): 39 ¾

Height (mm): 1000

Height (in): 39 ⅓

Extension (mm): 260

Extension (in): 10 ⅓

Light Distribution: Indirect

Fixture Finish: TWH / MBK / SLF / GLF / CLF / BLF

Fixture Material: Metal

ELECTRICAL
Lamp Type: LED
Input Wattage (W): 10.5
Total Output Wattage (W): 10
Dimming: Tri-Mode (Non-Dimming and Phase Dimming (120Vac only) and 0-10V Dimming)
Driver Included: Yes
Driver Location: Integrated
Driver Type: Constant Current - Universal
Driver Class: Class 2
Input Voltage (V): 120 - 277

## Upon Request: 0-10Vdc dimming / Phase dimming @120Vac / 277Vac


Number of LEDs: 1
Color Temperature (°K): 3000
Max. Delivered Lumen (lm): 1100
CRI: >85 CRI
Lamp Life (hrs): 50000

### OPTICAL

#### **RATINGS AND CERTIFICATIONS**

Constant Current (MA): 250

Certified By: Certified for North American Standards
IP rating: IP20









## **CRASH**

COLOR FINISH CHART


| PROJECT   |  |
|-----------|--|
| TYPE      |  |
| SPECIFIER |  |
| QUANTITY  |  |
| DATE      |  |

#### **Fixture Finish**

Bronze Leaf/Matte Black - BFM



























**Digital:** Not all screens are calibrated the same, and therefore, colors will appear differently between screens. **Physical:** When texture is involved, there will be variations in color, character and tone within a product series and between product families.



## **CRASH**

## **LEGEND**

| 100                  |  |          |  | -                | 1 1 1 5 1 1 1 1 1 1 1 1 1 1 1 1 1 1 1 1  |
|----------------------|--|----------|--|------------------|--|
| <u></u>              | floor-mounted  | ¥        | pivotable  | ⊛                | special LED (upon request) RGB, RGBW, tunable,<br>gold+, meat+, art+, fashion+                 |
| 7                    | wall and ceiling: recessed and surface mounted               | C        | rotating   | 0                | warm dim / natural dimming LED   |
| $\uparrow$           | ceiling-mounted and wall-mounted                             | Œ        | illuminate tilted  | 0                | rechargeable battery powered   |
| $\rightarrow$        | wall-mounted   | I        | color of suspension cable                                    | in the second    | fixture with natural vivid LED (upon request)  |
| Y                    | omni-directional light distribution                          | 1        | length of suspension cable                                   | CRI              | color rendering index  |
| À                    | direct light distribution                                    | Δ        | reflector degree selection                                   | <b>℃</b>         | color temperature  |
| X                    | direct/indirect light distribution                           | s s      | super spot   | (LM)             | lumen (luminous flux)  |
| Y                    | indirect light distribution                                  | *        | lens   | ₩                | efficacy (lumens per watt)   |
|                      | asymmetric light distribution                                | 8        | lens pack  | UGR              | Unified Glare Rating (UGR) range from 5-40   |
| $\overline{\Lambda}$ | aura light distribution                                      | 0        | shine ring   | *                | marine grade (AISI 316 stainless steel)  |
| R                    | round wall or ceiling cut-out                                | $\odot$  | integrated shine ring with diffuser                          | 30               | walk on  |
| $\Box$               | square wall or ceiling cut-out                               |          | free individual colors 01-29                                 | <b>②</b>         | drive on   |
| 4                    | the supplied jig specifies the cutout dimensions             | Ĉ        | individual colors: 00 (free of charge), 01-25 (extra charge) | DSC              | Dark Sky Compliance  |
| <b>□</b> ←,→         | minimum distance (meters) lamp - object                      | <b>♦</b> | luminaire part to be colored (F1)                            | Ġ                | Americans with Disabilities Act (less than 4" off the wall located between 27"-84" from floor) |
| $\hat{\pm}$          | recessed depth   |          | luminaire part to be colored (F2)                            |                  | lamp protected against explosion   |
| <u></u>              | ceiling thickness in mm                                      |          | luminaire part to be colored (F3)                            | 4                | blown glass using traditional methods by master glass blower                                   |
| 1                    | ceiling thickness selection                                  |          | luminaire part to be colored (F4)                            | <b>(</b> )       | acoustic material  |
|                      | dimmable DP (phase), DV (0-10V), DD (dali), DS (step-dim)    | •        | luminaire part to be colored (F5)                            |                  | protection class I, protection insulation  |
|                      | included or excluded LED driver/transformer/<br>control gear | •        | color of 3-circuit adaptor                                   |                  | protection class II, protection insulation   |
| 8                    | separately switchable  | $\odot$  | indirect diffuser  |                  | ETL Certified to UL and CSA Standards  |
| <b>•</b>             | sensor   | 0        | direct diffuser  | շ <b>(</b> Մ) սո | UL Certified to UL and CSA Standards   |
|                      | remote control   | 1        | ball-proof (upon request)                                    | <b>(II</b> )     | CSA Certified to UL and CSA Standards  |
| 9                    | available upon request                                       | O        | accessory  | <b>Z</b>         | Certified for North American Standards   |

## **IP RATING**

| IP20 | protected against ingress of solid bodies greater than 12.5mm (finger)  |
|------|---|
| IP33 | protected against ingress of solid bodies greater than 2.5mm protected against sprays of water up to 60 degrees from the vertical (rain)      |
| IP40 | protected against ingress of solid bodies greater than 1mm (wire) no protection against the ingress of moisture                               |
| IP43 | protected against ingress of solid bodies greater than 1mm (wire) protected against sprays of water up to 60 degrees from the vertical (rain) |
| IP44 | protected against ingress of solid bodies greater than 1mm (wire) protected against water splashed from all directions                        |
| IP54 | protected against limited ingress of dust (wet rooms/covered outdoor areas) protected against water splashed from all directions              |
| IP65 | protected against ingress of dust<br>protected against jets of water  |
| IP66 | protected against ingress of dust<br>protected against powerful jets of water or heavy seas   |
| IP67 | protected against ingress of dust<br>protected against immersion of water between 15cm - 1m for 30 minutes                                    |
| IP68 | protected against ingress of dust protected against immersion of water under pressure for long periods  |

## **IK RATING**

above the surface)

| IK02 | protected against 0.2 joules impact (equivalent to 0.25kg mass dropped from 80mm above the surface)   |
|------|---|
| ІКОЗ | protected against 0.35 joules impact (equivalent to 0.25kg mass dropped from 140mm above the surface) |
| IK04 | protected against 0.5 joules impact (equivalent to 0.25kg mass dropped from 200mm above the surface)  |
| IK05 | protected against 0.7 joules impact (equivalent to 0.25kg mass dropped from 280mm above the surface)  |
| IK06 | protected against 1 joules impact (equivalent to 0.25kg mass dropped from 400mm above the surface)    |
| IK07 | protected against 2 joules impact (equivalent to 0.5kg mass dropped from 400mm above the surface)     |
| IK08 | protected against 5 joules impact (equivalent to 1.7kg mass dropped from 300mm above the surface)     |
| IK09 | protected against 10 joules impact (equivalent to 5.0kg mass dropped from 200mm above the surface)    |

protected against 20 joules impact (equivalent to 5.0kg mass dropped from 400mm above the surface)

protected against 0.14 joules impact (equivalent to 0.25kg mass dropped from 56mm